REDDITCH GATEWAY

161,922 - 289,015 SQ FT

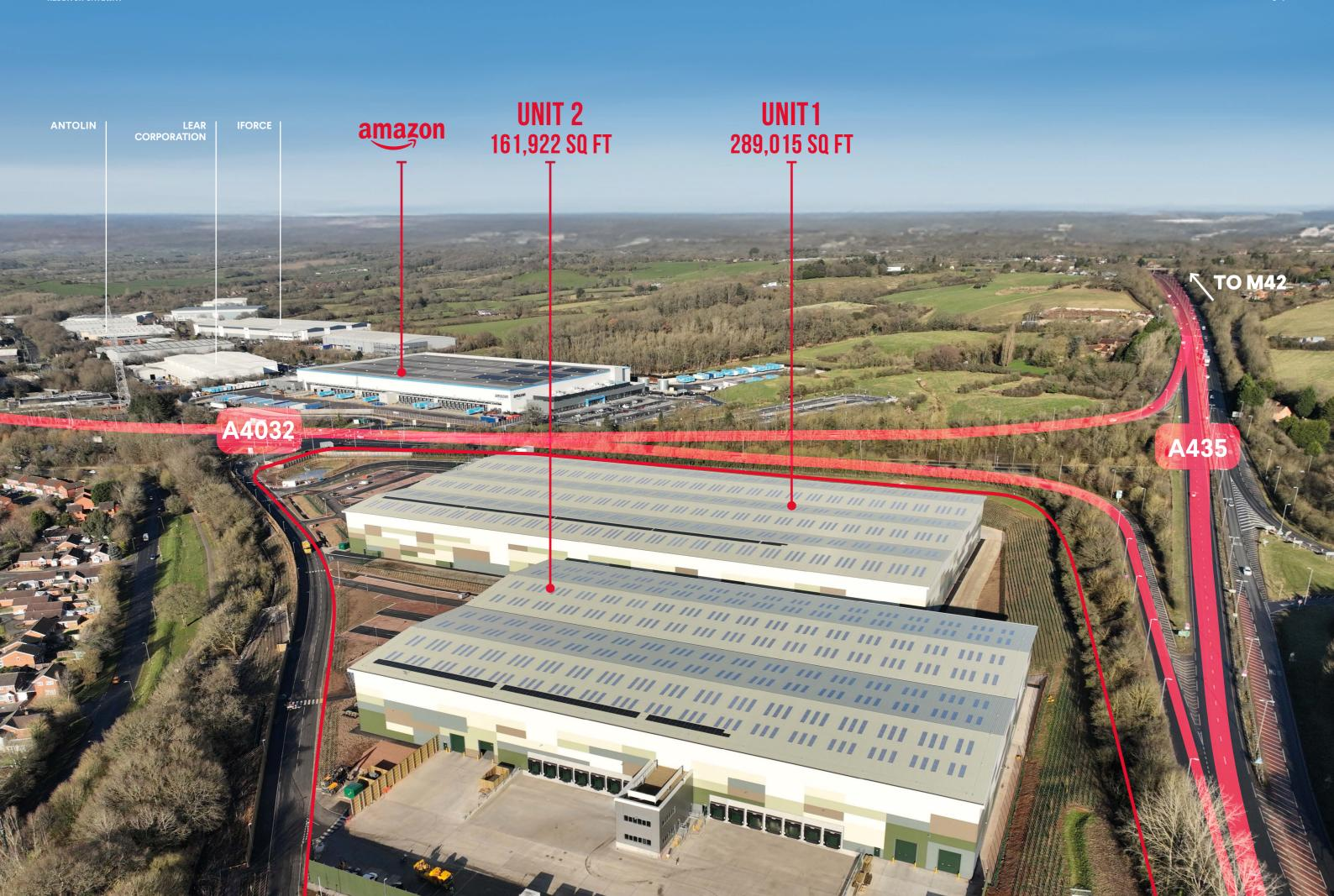
TWO NEW INDUSTRIAL / LOGISTICS UNITS TO LET / MAY SELL AVAILABLE NOW REDDITCH GATEWAY SOUTH, COVENTRY HIGHWAY, B98 9FL ///BRICKS.REALLY.GREW

REDDITCHGATEWAY.COM





REDDITCH GATEWAY





SUSTAINABLE SOLUTIONS

Redditch Gateway has been constructed to the highest levels of sustainability and an industry leading specification designed to generate significant savings to occupiers.



EPC 'A' & BREEAM EXCELLENT RATINGS

EV CHARGING (100% FUTURE PROOFED)



15% ROOFLIGHTS
TO THE
WAREHOUSE AREA





PV ROOF PANELS



EFFICIENT THERMAL ENVELOPE DESIGN

ENERGY EFFICIENT AIR SOURCE HEAT PUMPS



CONTROLLED LED LIGHTING



USE OF RECYCLED MATERIALS

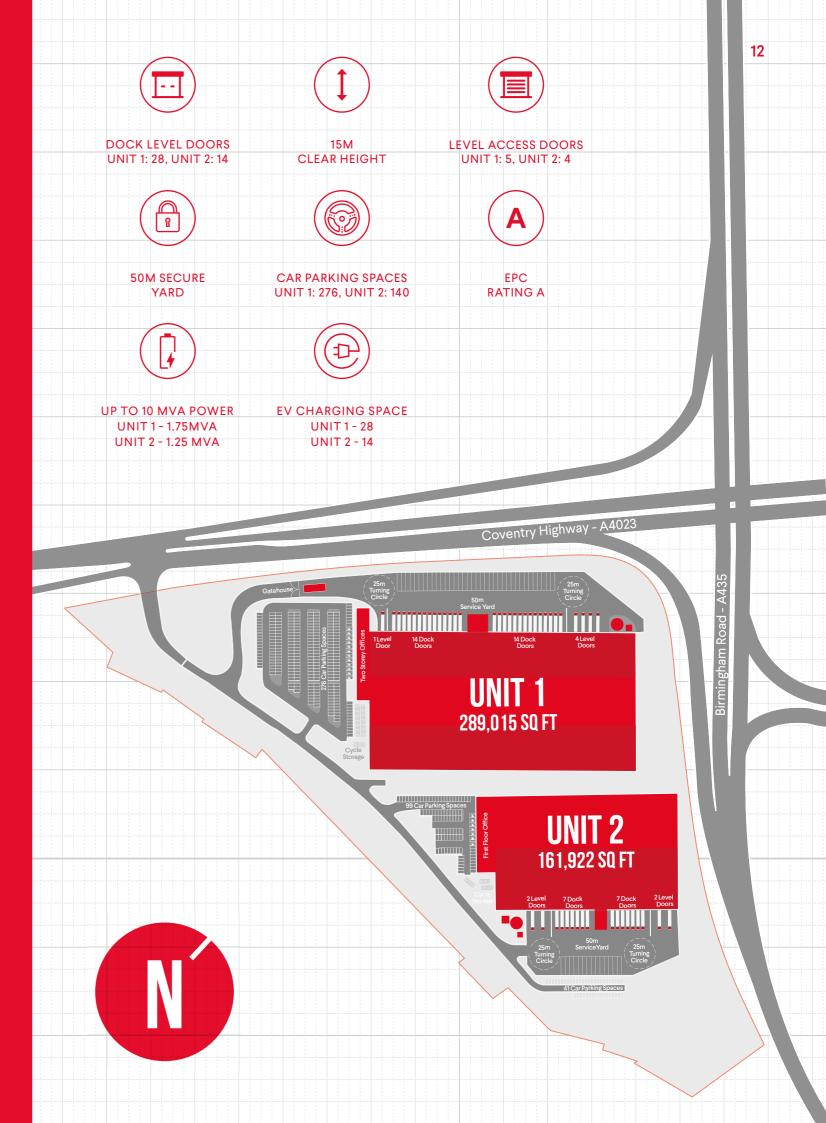




161,922 — 289,015 SQ FT INDUSTRIAL/ LOGISTICS UNITS

UNIT 1	20 FT	0014
	SQ FT	SQ M
WAREHOUSE	258,574	24,022
UNDERCROFT	8,454	785
FIRST FLOOR OFFICE	8,121	754
SECOND FLOOR OFFICE	8,138	756
GROUND FLOOR HUB	2,724	253
FIRST FLOOR HUB	2,745	255
GATEHOUSE	259	24
TOTAL (GIA)	289,015	26,849

TOTAL (GIA)	161,922	15,040
FIRST FLOOR HUB	1,533	142
GROUND FLOOR HUB	1,515	140
FIRST FLOOR OFFICE	7,709	716
UNDERCROFT	7,930	736
WAREHOUSE	143,235	13,306
UNIT 2	\$Q FT	SQ M









SKILLS & LABOUR



WORKING AGE POPULATION WITHIN THE WEST MIDS OF 1,842,600.



SKILL LEVELS IN REDDITCH ARE ALSO RISING AS A RESULT OF THE NORTH WORCESTERSHIRE EMPLOYMENT AND SKILLS BOARD (ESB).

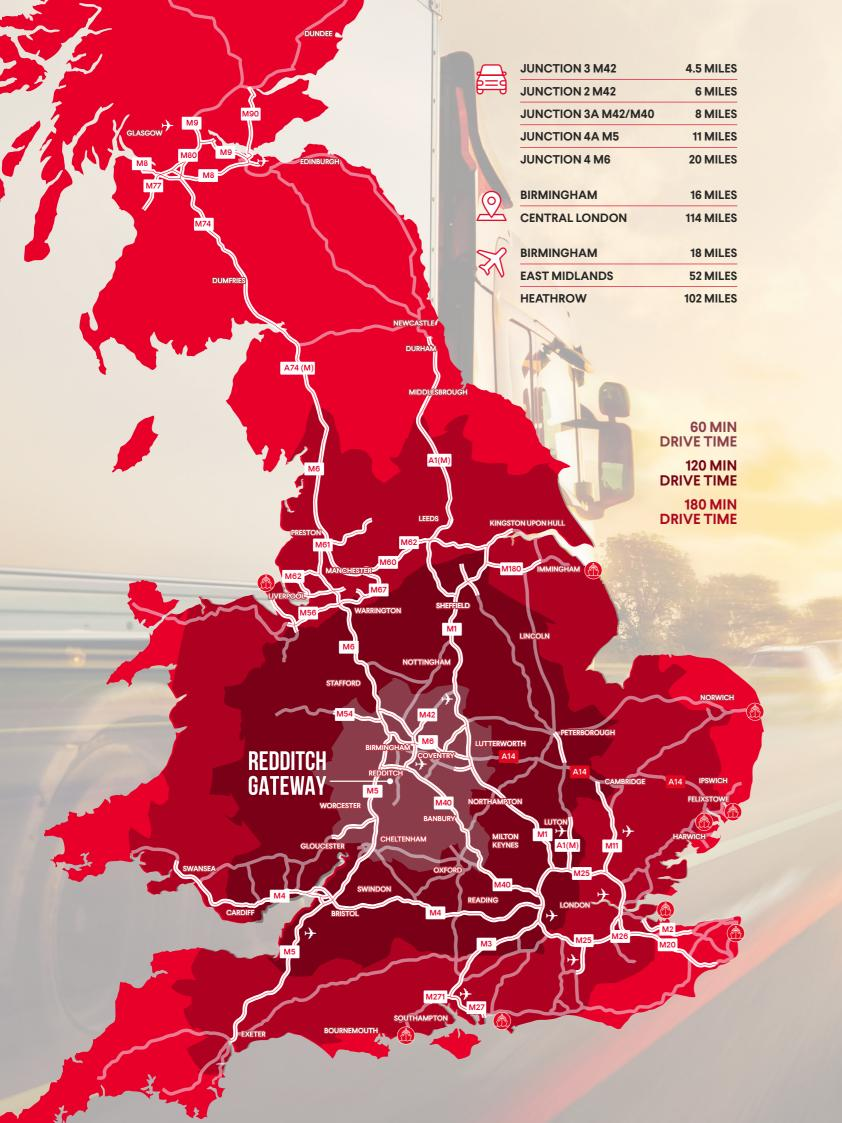


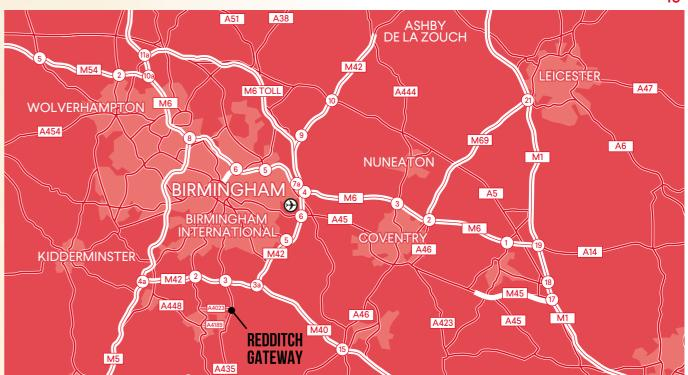
42% EMPLOYED IN
TRANSPORT, MANUFACTURING
& STORAGE.

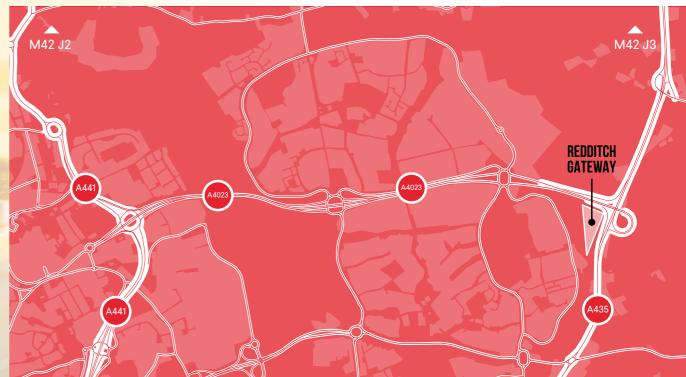


HOURLY PAY APPROX. 18% LOWER THAN THE WEST MIDLANDS AND UK AVERAGE. REDDITCH £11.80, WEST MIDLANDS £13.24, UK AVERAGE £14.35.









REDDITCH GATEWAY SOUTH, COVENTRY HIGHWAY, B98 9FL

///BRICKS.REALLY.GREW

LOCATION

Redditch's location and accessibility are second to none. It is located within close proximity to three major motorways with Junction 3 of the M42 4.5 miles away, giving access to the M40 at Junction 3A of the M42 (Umberslade Interchange) and the M5 at Junction 4A (Catshill Interchange).

Redditch's internal road system is the result of major investment in the 1960s and 1970s, resulting in the smooth movement of goods and vehicles.

REDDITCH GATEWAY



JAMIE CATHERALL jamie.catherall@dtre.com

+44 (0) 7718 242 693

RICHARD HARMAN

richard.harman@dtre.com +44 (0) 7776 200 143

OLLIE WITHERS

ollie.withers@dtre.com +44 (0) 7496 852 526



CHRISTIAN SMITH

christian.smith@savills.com +44 (0) 7808 784 789

DAN RUDD

daniel.rudd@savills.com +44 (0) 7929 657 494



PETER MONKS

peter.monks@cbre.com +44 (0) 7766 504 989

OLIVIA NEWPORT

olivia.newport2@cbre.com +44 (0) 7920 822 081

REDDITCHGATEWAY.COM



